My Details

Home

Widgets -



Details List

STEP 1

STEP 2

STEP 3 Edit

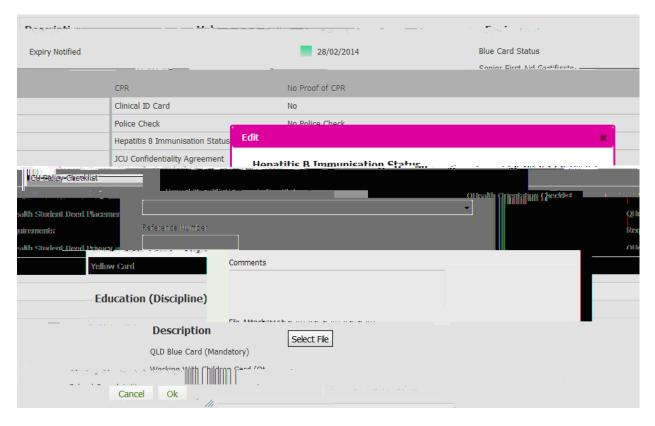
STEP 4

•

•

•

•



STEP 5 O



Placement List

Placement List

Detail

•

•

Detail




Submit Agency Preferences

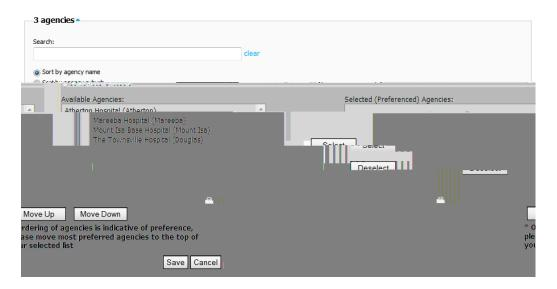
STEP 1

Submit Agency Preferences

STEP 2




STEP 3 Select Agency



Available Agencies

STEP 4 Select





Selected Agencies



Self-Selectable Placement

Select Preferred Placement

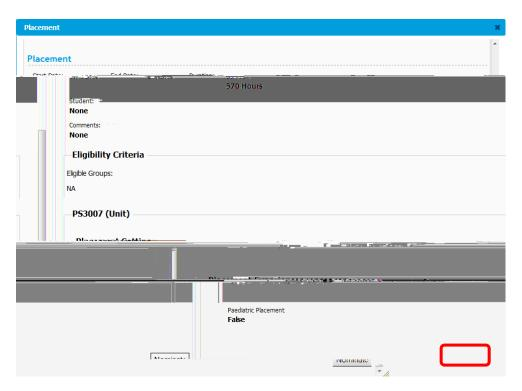
STEP 1 Select Preferred Placement

STEP 2 Detail



STEP 3

STEP 4 Nominate



STEP 5 Ok

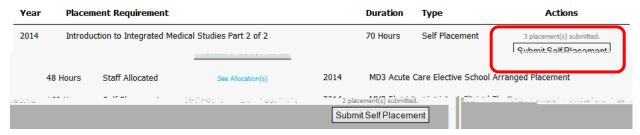


Self-Placement

Submit Self Placement

STEP 1 Submit Self Placement

Placement requirements



STEP 2



STEP 3 Submit Save Draft

NOTE: To allow the submission to be fully considered please ensure you complete all details. If the submission is incomplete you may be required to re-submit or your application may not be approved.